

Summer 2013/ Issue #6

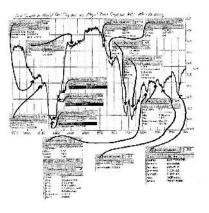
www.carnicominstitute.org

Carnicom Institute Newsletter Summer 2013



WINDOWS ON THE RESEARCH

Morgellons: a Working Hypothesis



This brief article intends to serve as a basic introduction to Clifford Carnicom's current paper which he began in January of this year; it remains in progress and approaches 100 pages. In this paper he covers three topics: the first (Phase One) is an explanation of the biochemical analyses he has performed on an oral filament which is characteristic of the Morgellons condition. The second (Phase Two) offers possible and/or probable health disruptions that are based upon these biochemical analyses; these disruptions are then compared to the observed and reported symptoms of the Morgellons condition. In the third part, now in progress, he is offering from a research perspective, mitigating strategies that may serve to balance health impacts given these disruptions.

Phase One: Through a recently acquired older infrared (IR) spectrophotometer, Carnicom has been able to make progress to uncover the molecular basis of the oral filament. This machine is able, through the use of infrared energy, to identify core organic structures of a biological filament sample. Within the infrared spectrum, the molecules vibrate in characteristic ways that biochemistry has labeled "functional groups." A functional group is identified by its characteristic resonance when infrared energy is directed through it. He has been able, therefore, to identify many biochemical functional groups of the filament, such as amines (the basis for amino acids), carboxylic acids, phenols, aromatics, halogens, and others .

His findings using IR corroborates his prior work using chemical separation techniques, (e.g., chromatography), electrolysis, and visible light spectrometry in which he found the presence of iron and amino acids as core constituents of the biological filaments. It is important to understand that this filament growth logically uses these same substances for its own existence. The filament growth form is therefore expected to affect or interfere with iron and protein metabolic processes within the body. Iron is integral to the hemoglobin in the blood and its presence in the filament suggests the reduction of available oxygen to the body. As Carnicom explains, this is due to the condition of iron in the filament being in a highly oxidized state. In this state, the iron can no longer bind to the oxygen in hemoglobin. The significance of oxygen to all of the body's systems cannot be overemphasized. Disruptions in the flow of oxygen can harm cells throughout the body, as, for example, has been demonstrated by Carnicom with the microscopic observation of red blood cells. Carnicom has also made special note of the role of histidine, an amino acid that appears to have been identified within the filament. Amino acids are the basis for proteins, the body's builders. The research supports the very real possibility that the degradation of the red blood cells observed in more severe cases of Morgellons may be linked to the presence of both oxidized iron and histidine within the filament. Carnicom goes on further to state that "the existence of the iron problem alone, especially in combination with the bacterial or bacteriallike component that has also repeatedly been identified, goes a very long way in accounting for a large portion of the observed or reported health impacts from the Morgellons condition." For detailed information about the significance of iron as an underlying factor of the Morgellon's condition, please see Carnicom's prior paper:

Likewise, the finding of amino acids, such as cysteine and histidine, in the filament has major implications for human health. From Carnicom's abstract of the paper "Amino Acids Verified," we read that "deficiencies or disturbances of these particular amino acids correlate highly with symptoms that appear to frequently exist with the condition, i.e., high oxidation levels and joint pains within the body." Further conditions related to amino acid deficiency include: extended or chronic fatigue, gastro-intestinal imbalance, skin lesions, chronic decreased body temperature, and the diminished oxygen carrying capacity of the blood, among others.

Phase Two: In this phase, Carnicom examines the potential health impacts of the various functional groups which he has identified in the filament. He does this in the spirit of a researcher putting the pieces of a complex puzzle together. He invites us all to join him. He writes, "Infrared spectrometry alone cannot do this; additional resources, execution and smart thought will be required. The earlier this puzzle is solved in detail, the better we will all be for it. I can only ask you to join in the crusade." He offers his own interpretations of the material, careful to stress that it is not medical advice, nor diagnosis, but offered here for research purposes only.

He begins by setting up side by side the health impacts associated with the Morgellons condition and the functional groups which he identified within the filament sample. In essence, Carnicom is traveling from both directions to find the meeting point in which an anticipated health effect from the presence of the functional group meets the actual health impact of the Morgellons condition. While he points out that there is not a one to one correspondence between the two (functional group/Morgellons symptom), "there are generalities to be made that may be very helpful in the interpretation of the plight that many find themselves within."

In summary, the implications of Carnicom's research on this paper are far-reaching, affecting the functions of many of the major systems of the body. For further explanations and examples of the processes which may be taking place within the body, we refer you to the paper itself:

Morgellons: A Working Hypothesis

Windows Inside CI Volunteer Focus

Gary Sundby:

Gary began volunteering with CI in June of 2011, and has been a steady and valued presence as a staff Associate Member. Gary is a technical member of our research team, and has completed several valuable projects for us. "Projects that I have completed for the Carnicom Institute include the repair of a centrifuge instrument, the repair of a Van de Graaff generator and building a digitally controlled heating unit for laboratory glass vessels. Projects that are in the making right now include the design and assembly of a piece of equipment I'm calling a Reflective Particulate Detector. This is a major project of relative high complexity that if successful will detect the presence of any reflective particulate in the atmospheric air. I'm also working on a custom pen holder for Carnicom's Perkin Elmer IR spectrophotometer. The end results will be easily obtainable pens at a reduced cost as compared to buying stock replacement pens. And the final project I'm working on is learning the ins and outs of a publicly available environmental reports web site -

http://www.intellusnmdata.com/

There appears to be numerous reports indicating contaminants (Aluminum, Barium, and many others) in air and water samples. But I want to fully understand this web site before any final conclusions are made."

Pete Horner:

Pete began with CI earlier this year, bringing his much needed expertise in Informational Technology to CI. As far as his work, he writes, "We have been adding PDF versions of all research papers to the CI website. This allows visitors to the website to view the research article in PDF format and download the paper. Look for the links at the bottom of each page.

Over the next few months we will be adding all the interviews that Clifford has completed over the years. Both audio interviews, and video interviews will be placed on our resource page."

Note: We are hoping to bring many valuable resources to you through our upcoming RESOURCE PAGE. This will be for internal Carnicom as well as external resources regarding human and environmental health. Look for announcements about this as we complete this page.

Cindy Barker:

"With a corporate background I had the pleasure to work with several high-ranking mentors. Since I learned about geoengineering and Morgellons condition, Clifford Carnicom is my mentor. The best way I can help solve these crimes against humanity and the natural world is to join Clifford in his 13-year long endeavor.

Clifford ensures that his research papers are delivered with the highest degree of accuracy. His direction avoids sensationalized and false information. His approach is a common sense method and his published research results reflect the integrity of the organization. I align my efforts with Carnicom Institute to inform our communities about the dangers of geoengineering and Morgellons condition.

I joined Carnicom Institute in 2012 because proven scientific research and the use of reason are excellent ways to educate people. My efforts through Carnicom Institute are more far reaching than I could ever accomplish individually. Through Carnicom Institute, I work with a support network of like-minded people from all over the world. We are all in this together."

Carol Carnicom, Carnicom Institute Vice-President:

"My focus in life and one of my most important contributions to the Carnicom Institute is seeing and sharing what is still right, good, and beautiful in the world. I do this through photography. I have been doing this for most of my life, but there is an especially critical need for this type of vision in today's world when so much of what we see and are exposed to is not good or beautiful. I share my photography of our beautiful planet to uplift people and as an inspiration to staff members to remain steadfast in achieving the goals of the Institute."

Welcome to new Associates, Members, and Prospective Members:

Welcome to new Associates: Pete Horner, Gary Sunby, and Cindy Barker Welcome to new Member: Peter Klein Welcome new volunteers, i.e. prospective members: Kaylee Tejeda and Dan Cieri

Consider Volunteering With CI

Carnicom Institute Seeks Volunteers with Double Entry Bookkeeping Experience

Do you have double entry bookkeeping experience? If so, we need your help. The Carnicom Institute accounting ledger requires approximately 3-4 hours of work per month. Professional experience in accounting and background with QuickBooks is beneficial.

Administrative Assistant Needed to help with incoming daily correspondence, research projects, and other exciting tasks!

For either of the above positions, or to find out more about volunteering with CI, please write to <u>info@carnicominstitute.org</u>, and tell us about your goals and interests. Volunteering with CI is a wonderful way to make a difference in the environment and our health.



Morgellons Research Project (MRP) & Institutional Review Board (IRB) Planning and Progress

On May 18, 2013 a letter went out to all Morgellons Research Project (MRP) participants to inform them of the status of the research project in progress underway at Carnicom Institute. CI is in the process of establishing an Institutional Review Board (IRB) in order to ensure that our study will be conducted under the highest ethical standards as outlined by the US Department of Health and Human Services.

An IRB is an independent ethics review committee. The number one priority of an IRB is to protect human subjects from physical or psychological harm. The IRB has the responsibility to provide oversight, approve and monitor the planned research, and require modifications as needed.

This protocol is standard practice for research studies which involve human subjects and CI wants to be sure that we meet this standard. We undertake this protocol with the guidance of several doctors who have graciously stepped forward to assist us with this process. When the IRB process is complete, the research will resume and we will contact you at that time. There may be changes made in the project as a result of the IRB process.

We are pleased to announce that progress is being made and we are on track for completion of the IRB process by the latter part of fall. We recruit individuals, outside of Carnicom Institute's administrative staff, to

provide ethical oversight by joining the IRB. Prime candidates for this role are those with a strong ethical stance with respect to public safety. If you are interested in serving on the IRB, please write to IRB@carnicominstitute.org, and we will be in touch with you promptly. Please note: a preliminary requirement for IRB members is to complete a National Institutes of Health (NIH) course which can be found on this link: http://phrp.nihtraining.com/users/login.php

CI Research Team Set to Expand

The Institute would like to expand our research team to include:


- Medical & health professionals
- Administrative assistants
- Biological science professionals
- Data analysts and statisticians
- Technical writers & reviewers
- Intrepid researchers who like to leave no stone unturned!

If you have professional skills and you would like to become involved with either the IRB or our research, please write to us at <u>info@carnicominstitute.org</u>.

Environmental Filament Project

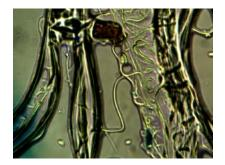
Carnicom Institute was fortunate to be able to obtain long awaited Scanning Electron Images (SEM) of the original environmental filaments which were submitted to the EPA and that were repudiated by that same agency. Comparison of the fiber images with scale bars, firmly places these fibers in the nanometer range and justifies the use of the term nano-technology, which has long been suspected, but impossible to confirm without a high resolution microscope such as the SEM. Visible clusters of these fibers are a rare occurrence. Cl seeks to obtain more of these environmental filaments for further analysis in the coming months. More information on collection and submission protocols can be found

here: http://www.carnicominstitute.org/html/filaments.html



This is how your donations help! A recently acquired digital microscope camera (CMOS) for our light microscope provides a clearer picture than we've ever had before. The color image below of an environmental

filament sample is at a magnification of approximately 6,000x. At this magnification, it is possible to detect objects down to approximately 0.5 microns (500 nanometers).



Interviews

On June 24th - Russ Tanner hosted Clifford Carnicom and Dane Wigington of Geoengineeringwatch.org. The interview can be found here: Globalskywatch Interview

Clifford was featured on the Power Hour with Joyce Riley to discuss issues concerning aerosols and Morgellons it can be heard here: <u>Power Hour Interview</u>

Clifford was interviewed by David Whitehead of American Freedom Radio on Monday, July 22. The interview will be available at AFR soon at this link: <u>American Freedom Radio - Truth Warrior</u>

Shirely MacLaine, American film and theater actress, singer, dancer, activist and author, interviewed Clifford. The interview is hosted on her website at: <u>Shirleymaclaine.com</u>

Webinar

In June Clifford hosted a webinar for staff members of the Institute to discuss aspects of his current research paper entitled, "Morgellons, A Working Hypothesis: Neural, Thyroid, Liver, Oxygen Protein and Iron Disruption." A second webinar was held in July where he further explained the anticipated health effects which could occur as a result of the biochemical factors involved. Subsequent webinars will be held to cover ongoing work of this paper in progress. We will publish the webinars for the public as soon as they are available.

The first webinar is available on our YouTube Channel:



Morgellons: A Working Hypothesis - Web Conference Part 1

Subscriptions Appeal

To Our Supporters and Friends

It is time to place our proverbial cards on the table, so to speak, and tell you about our needs simply to exist as an organization, much less to grow and accomplish what we see as our real task. As you may know, Clifford Carnicom was instrumental in initiating the work to identify the components of aerosols that are dispersed in our skies without our consent or knowledge. Since 1999, he has been a primary impetus behind the research, and often works alone. Almost five years ago he established Carnicom Institute to offer others the opportunity to join in the work. The Institute is entirely dependent upon public funding in order to develop and succeed, and our staff is all volunteer.

We have three basic needs in order to function successfully and to excel. The first is our basic operational expenses. In order to function as an organization, there are many operational supportive services and systems that we subscribe to, most of which cost money on a monthly basis. These services allow us to communicate and convene from across the country, to host the website, and to make our information available to you. We also rent office and lab space, a significant expense. This dedicated space is an absolute necessity for the work to continue. To cover this most basic level of need, we turn to you, our supporters to ask you to seriously consider contributing to the Institute on a monthly basis as a subscriber. As a subscriber your contribution of \$10 per month (or more if you can afford it; please see the subscriber link on our home page for details), is a tremendous service. You provide funds that we can count on as we negotiate our monthly expenses. This small amount of money, barely enough for a sandwich and coffee, is a vital offering to this organization.

The second level of need concerns proper equipment to do our research. Clifford has "jury rigged" much of the equipment needed to date, and the details of how he has done so would make for an interesting article in itself. The Institute has been very fortunate to have acquired in 2012, thanks to our donors, a used infrared (IR) spectrophotometer, which has allowed us to extend our research much further. Though it is aged and requires special attention to function, Clifford has been able to accomplish much with it, as it is being used to reveal the molecular nature of the filaments he researchers. The health and environmental issues that we face are of such importance that they require and warrant the capabilities of a modern well-equipped laboratory. In particular, a modern IR spectrophotometer would be of untold benefit. We seek larger donations for these purposes and we hope to acquire grants, as well as willing donors who understand the urgent need for this research.

Finally, there is Clifford's time. He is not independently wealthy, as some might imagine. He works for his

livelihood and this means that the time available at the laboratory is very limited. Greater and more rapid progress can be made if Clifford is compensated at a modest level. This is the third level of our fundraising appeal. Clifford is one of the few engaged in such research; his work is original and it has been and remains freely available to the public. The Institute works to find answers for those suffering from the Morgellons condition, as well as for those eager to find out more about what is unleashed in the aerosols, how it is likely to affect us, and what we can do to help ourselves in the face of this reality.

Please, Dear Supporters, look into your hearts and see whether what we are doing is worthy of your monthly contribution as a subscriber. If you believe that it is, we invite you to support Carnicom Institute in this way. Your subscription would mean a great deal, as I hope you can see from this appeal. Please see this link in order to subscribe now. Thank you!

SUPPORT US AND SUBSCRIBE TO CARNICOM INSTITUTE HERE!



Thank you for your support!



Institute Disclaimer

Carnicom Institute is an educational and research organization. We serve the public welfare. We do not advocate any particular products, protocols or therapies related to health or environmental safeguard. It is up to the audience to make an educated decision on how to use the information that is presented. The Institute does not perform any medical diagnosis or prescription of therapy. All studies conducted by the Institute are for research purposes only. Any presentation, opinion or expression by any representative of Carnicom Institute or outside affiliation in no way implies or denotes endorsement by the Institute. The Institute is not affiliated with any political or religious groups.

unsubscribe forward



This mailing system may only be used for sending permission based email. If you did not give permission to receive emails from this sender, <u>please notify us</u>

This email was sent to <u>pchjr@hotmail.com</u> by <u>info@carnicominstitute.org</u> | Read our <u>Privacy Policy</u>

Carnicom Insititute - PO Box 23721, Santa Fe, 87502, United States